

# How to register as taxpayer

如何注册成为纳税人





# **Who Needs to Pay Income Tax:**

- ➤ Any individual earning more than RM34,000 per annum (or roughly RM2,833.33 per month) after EPF deductions has to register a tax file
- ➤ You don't have to pay taxes in Malaysia if you have been employed in the country for less than 60 days or for income that is earned from outside Malaysia





#### **CLICK HERE**

#### STEP 1

点击这里



Individual

Official Portal

Together We Develop The Nation

Legislation

Wed, 3 Jun 2020





Q.

A+ A A-

♠ Corporate Profile

Corporate Culture

Employer

dia 🕶 Can

Stamp Duty

Inland Revenue Board Of Malaysia

Academy

**RPGT** 

Contact Us -

International

Forms

Tax Agent

Appeal

**EZHASIL** 

LOGIN

ByrHasil (Tax Payment)

e-Data Praisi

e-Daftar

Company

e-Residence

MyTax

e-SPC

MTD Calculator

e-Data PCB m-Filing

e-Filing

e-Kemaskini Personal Profile STAMPS

e-Kemaskini Company Profile TAeF

e-Kemaskini Relief Information XBRL

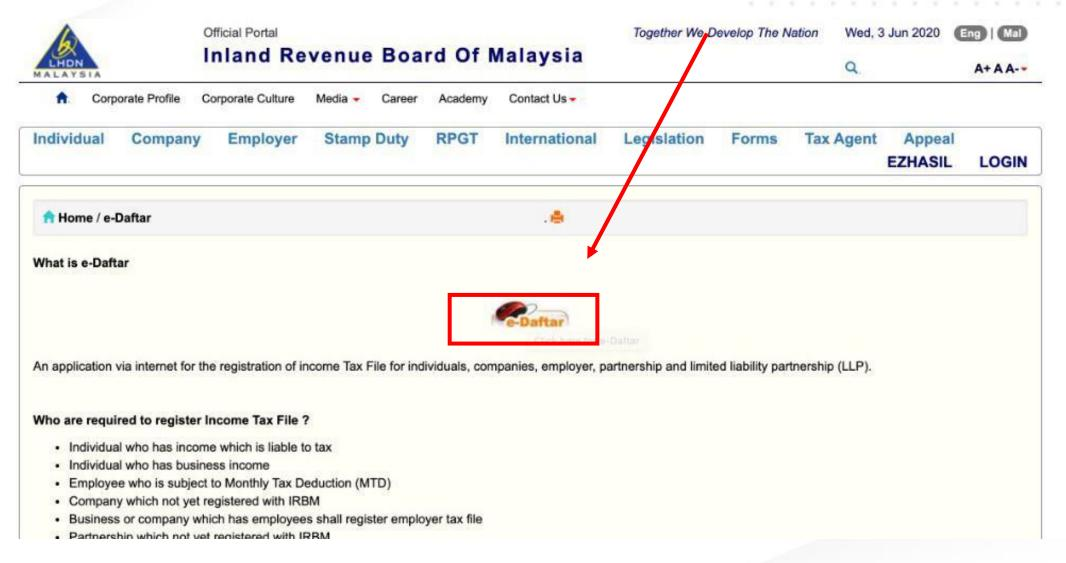
e-Lejar Digital Franking System 2.0 (DFS)

e-PCB e-CP39

- · Individual who has income which is liable to tax
- · Individual who has business income
- Employee who is subject to Monthly Tax Deduction (MTD)
- · Company which not yet registered with IRBM
- · Business or company which has employees shall register employer tax file
- · Partnership which not yet registered with IRBM



#### CLICK HERE 点击这里





#### e-Daftar http://www.hasil.gov.my PERKHIDMATAN TERBAIK UNTUK ANDA e-Daftar ▶ Borang Pendaftaran Online Muat Naik Dokumen Individu Semak Status Individu e-Daftar adalah aplikasi permohonan pendaftaran fail cukai pendapatan untuk pembayar cukai baru mendapatkan nombor rujukan cukai. Panduan Mengisi Borang Syarikat Majikan Perkongsian Panduan Muat Naik Dokumen Langkah-langkah permohonan individu: ▶ Borang Pendaftaran Online Semak....Adakah anda telah mendaftar dan sudah megalunyai fall cukai pendapatan? Muat Naik Dokumen Syarikat Semak Status Syarikat 1. Lengkapkar borang pendaftaran online. Panduan Mengisi Borang 2. Muat naik salinan dokumen berikut bersama permohonan: Panduan Muat Naik Dokumen 2.1 Pasport bagi bukan warganegara Malaysia yang tidak menjalankan perniagaan. ▶ Borang Pendaftaran Online 2.2 Sijil pendaftaran perniagaan bagi warganegara Malaysia yang Semak Status Daftar Majikan menjalankan pernjagaan. Panduan Mengisi Borang 2.3 Pasport dan sijil pendaftaran perniagaan bagi bukan warganegara Malaysia yang menjalankan perniagaan. Semak status permohonan menggunakan nombor permohonan. ▶ Borang Pendaftaran Online Contoh nombor permohonan (diberi setelah borang pendaftaran online Muatnaik Dokumen diterima). Semak Status Perkongsian Contoh: Dokumen Passport Panduan Mengisi Borang

#### **CLICK HERE**

点击这里

#### Provide application relevant documents:

- Copy of passports for non-Malaysian citizens who do not do business.
- 2) Business registration certificate (SSM) for a Malaysian citizen doing business.
- 3) Passport and business registration certificate for non-Malaysian citizens doing business.

#### 申请所需相关付件:

- 1)非商业人士及非马国公民 护照副本
- 2)做生意的马国公民 经商登记证 (SSM)
- 3)做生意的非马国公民 护照副本及经商登记证(SSM)

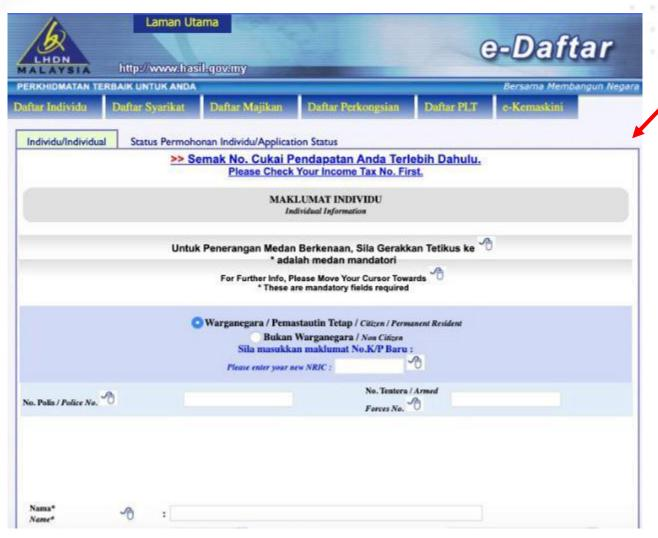


非商业人士的马国公民不需要提供任何付件

Malaysian citizens who are non-business income no need to upload any documents




#### Fill in personal details 填写个人资料





	Local Overseas
Alamat Majikan Address of Employer	
Puskod / Postcode	
Bandar / City	
Negeri / State	: Sila pilih negeri  Please Select State
Ne Majikan Employer's No.	: E
Jumlah Pendapatan Tahunan Total Annual Income	: RM
MAKLUMAT PERNIAGAN BUSINESS INFORMATION AN	
MAKLUMAT EJEN CUKA TAX AGENT INFORMATION ()	
MAKLUMAT EJEN CUKA	
MAKLUMAT EJEN CUKA TAX AGENT INFORMATION (I	
MAKLUMAT EJEN CUKA TAX AGENT INFORMATION ()	







Please record the "No Permohonan" to check the status of application.

请记录"No Permohonan"以检查申请状态



Use "No Permohonan" to check the income tax reference number after 3 working days.



3天工作日后,使用"No Permohonan"检查所得税号码